

# Community tolerance level for transportation noises derived from the Socio-Acoustic Survey Data Archive, SASDA

Makoto Morinaga<sup>1</sup>, Shigenori Yokoshima<sup>2</sup>, Takashi Morihara<sup>3</sup>, Keiji Kawai<sup>4</sup>, Takashi Yano<sup>4</sup>

<sup>1</sup> Defense Facilities Environment Improvement Association, Tokyo, Japan (corresponding author)

- <sup>2</sup> Kanagawa Environment Research Center, Hiratsuka, Japan
- <sup>3</sup> National Institute of Technology, Ishikawa College, Tsubata, Japan
- <sup>4</sup> Faculty of Advanced Science and Technology, Kumamoto University, Kumamoto, Japan

Corresponding author's e-mail address: morinaga@dfeia.or.jp

## ABSTRACT

Socio-Acoustic Survey Data Archive (SASDA), established in 2011 under the Institute of Noise Control Engineering, Japan, is a data archive that accumulates social survey data on community responses to environmental noise throughout Japan. Exposure–response relationships and community tolerance level ( $L_{ct}$ ), which is described in the latest version of ISO 1996-1, were calculated for each SASDA dataset. Among the noise sources, road traffic had the highest mean  $L_{ct}$  value, followed by conventional railways, high-speed railways, civil aircraft, and military aircraft, in descending order. Additionally, the  $L_{ct}$  values for road traffic and conventional railway noises decreased by about 5 dB and 10 dB, respectively, from 1994 to 2004. Differences of annoyance scales and/or decreasing of response rate may be possible explanations for this temporal trend, but future work is needed to comprehensively investigate possible causes. Furthermore, mean  $L_{ct}$  values for each noise source were compared with results from previous studies based on surveys conducted in western countries and Vietnam. Overall, mean  $L_{ct}$  values derived from the SASDA were lower than those in previous studies.

# INTRODUCTION

Community tolerance level,  $L_{ct}$ , is defined in ISO 1996-1:2016 [1] as the day-night sound level at which 50% of the people in a particular community are predicted to be highly annoyed by noise exposure. The  $L_{ct}$  parameter is typically used to account for differences among sources and/or communities when predicting the percentage of individuals highly annoyed by noise exposure. Fidell et al. [2] calculated the values of  $L_{ct}$  for aircraft noise using data derived from social surveys conducted from the 1960s to the 2000s, and they presented the distribution and mean values of  $L_{ct}$  among the surveys. Similarly, Schomer et al. [3] calculated  $L_{ct}$  values for road traffic and railway noises, and Gjestland et al. [4] reported the results of  $L_{ct}$  comparisons between western countries and Vietnam for road traffic and aircraft noises. In the present study, in order to examine differences in annoyance responses among noise sources in Japan and compare the results with previous studies, exposure–response relationships and  $L_{ct}$  were estimated using datasets derived from the Socio-Acoustic Survey Data Archive (SASDA), and

from other surveys that were conducted in recent years throughout Japan but have not been deposited with the SASDA.

## **METHODS**

## **Dataset outline**

The SASDA was established in 2011 under the Institute of Noise Control Engineering, Japan, and possesses more than 40 datasets from more than 20 surveys conducted throughout Japan [5]. From among these datasets, only the surveys that focused on transportation noise were included in the present analyses. Additionally, the datasets from social surveys conducted for high-speed railway noise [6, 7] and military aircraft noise [8] in recent years were also included, though these datasets are not deposited with SASDA.

Table 1 summarizes the datasets included in the present study. These surveys were conducted from 1994 to 2015, and the investigated areas were unevenly scattered throughout Japan. Response rates among the surveys conducted before the 2000s ranged from 60% to 80%, but response rates tended to decrease in recent years.

Every questionnaire survey included a question about noise annoyance using verbal scales, but the question wording, such as descriptors for annoyance evaluation and modifiers for the scale, differed among surveys. Furthermore, the number of points on the evaluation scales also differed, ranging from 4- to 7-point scales. The standardized 5-point verbal scale recommended by ICBEN team 6 and ISO/TS 15666 [9] was used in the surveys conducted since the early 2000s. Accordingly, the results from the datasets based on the ICBEN 5-point scales are shown in the following analyses.

Japanese homes can be divided into three different types: detached wooden houses, low-/middle-rise apartment buildings, and high-rise apartment buildings. Sound insulation characteristics differ among these three types of homes, and the number of respondents living in detached houses was prominent in the data of SASDA. Accordingly, the following analyses include only the data from respondents living in detached houses.

## L<sub>ct</sub> calculation methodology

According to the method employed by Fidell et al. [2], the exposure-response relationship in each dataset can be estimated using Equation 1.

$$p(HA) = e^{-A/m}$$
(1)

Parameter *m*, which is an estimated noise level, is estimated using Equation 2.

$$m = \left(10^{\left(L_{\rm dn} / 10\right)}\right)^{0.3} \tag{2}$$

The community-specific constant *A* is a scalar variable describing a non-acoustic decision criterion, and its value in a given community is that which minimizes the root-mean-square error between the predicted and observed annoyance prevalence rates. The  $L_{ct}$  value is calculated from *A* in Equation 3.

$$L_{\rm CT} = 5.31 + 33.33 \log_{10} A \tag{3}$$

Although Taraldsen et al. [10] recommend a new method that can calculate  $L_{ct}$  with less uncertainty, the original method by Fidell et al. [2] is used in the present analyses.

Dataset No.	Survey ID	Noise source	Survey period	Number of respondents	Response rate [%]	
1	JPN002CR(1)			456		
2	JPN002CR(2)		1994–1995	451	80%	
3	JPN002CR(3)	Conventional railway 1994–1995		427	80%	
4	JPN002CR(4)			461		
5	JPN003RT	Road traffic	1994–1995	382	80%	
6	JPN004HR	High-speed railway	1995–1996	855	72%	
7	JPN005RT	Road traffic	1996	350	76%	
8	JPN006CR	Conventional railway	1997	179	79%	
9	JPN007RT	Road traffic	1997–1998	404	64%	
10	JPN009RT	Road traffic	1998	312	70%	
11	JPN011RT	Road traffic	2000–2006	1586		
12	JPN012CR(1)			487		
13	JPN012CR(2)	Conventional railway	2001	480	69%	
14	JPN012CR(3)			454		
15	JPN013HR	High-speed railway 2001–200		865	57%	
16	JPN014CR(1)			374	65%	
17	JPN014CR(2)		2002	381	64%	
18	JPN014CR(3)	Conventional railway		375	63%	
19	JPN014CR(4)			392	64%	
20	JPN015HR	High-speed railway	2003	715	66%	
21	JPN016RT	Road traffic	2003–2004	272	63%	
22	JPN017CR	Conventional railway	2003–2006	965		
23	JPN018HR	High-speed railway	2003–2006	1063		
24	JPN019CA	Civil aircraft	2003–2006	471		
25	JPN020MA	Military aircraft	2003–2006	834		
26	JPN021MS(RT)	Road traffic	2004–2006	623	49%	
27	JPN021MS(CR)	Conventional railway	2004–2006	626	49%	
28	JPN022HR	High-speed railway	2005	138		
29	JPN023CA	Civil aircraft	2006	412	53%	
30	2014_HR	High-speed railway	2013	288	45%	
31	2017_HR	High-speed railway 2011		523	30%	
32	2016_MA(1)			470	20%	
33	2016_MA(2)			580	24%	
34	2016_MA(3)		2015	635	22%	
35	2016_MA(4)	Military aircraft		473	21%	
36	2016_MA(5)			356	20%	
37	2016_MA(6)			382	20%	
38	2016_MA(7)			491	18%	

## Table 1: Datasets included in the present study

In previous studies,  $L_{ct}$  was given by pairs of representative  $L_{dn}$  values and percent highly annoyed (%HA) at each interviewing site. However, area information regarding interviewing sites was not necessarily available for all data used in this study. Therefore, in the following analyses, %HA estimates for each  $L_{dn}$  category recorded in 5-dB increments were used for calculating  $L_{ct}$ , though this approach has the disadvantage of lacking area characteristics.

The A-weighted equivalent continuous sound pressure level,  $L_{Aeq,24h}$ , was used as the noise exposure metric in some datasets for road traffic noise and conventional railway noise. As such, the  $L_{dn}$  values for these datasets were estimated by adding 4 dB to  $L_{Aeq,24h}$  based on the relationship between  $L_{Aeq,24h}$  and  $L_{dn}$  in other surveys. Schomer et al. [3] estimated  $L_{dn}$  by adding 3 dB to  $L_{Aeq,24h}$  for road traffic noise and 4 dB for railway noise, respectively, in similar cases.

Following many previous studies [11], a response scale cut-off point of 72% was used as the definition of highly annoyed in the present study.

## **RESULTS AND DISCUSSION**

## Exposure-response relationships in each dataset

The exposure–response relationships between  $L_{dn}$  and %HA were estimated from each dataset using Equations (1) and (2), and Figure 1 presents these relationships for each noise source. The coefficients of determination,  $R^2$ , for each model were high, exceeding 0.80 in most datasets. Although a few datasets did not fit the model, as demonstrated by the lowest  $R^2$  value of 0.02 for one of the high-speed railway datasets,  $L_{ct}$  was calculated without excluding these datasets in the following analyses, consistent with the methodology of previous studies. The red curves and red filled data points in Figure 1 indicate the exposure–response relationships and observed survey data using the ICBEN 5-point verbal scale. The prevalence rate of individuals highly annoyed according to surveys using the ICBEN 5-point scale appeared higher than that using other annoyance scales.

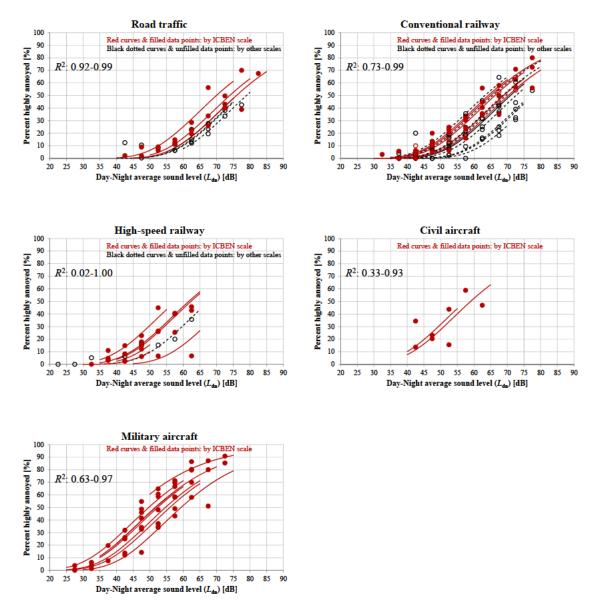
## Comparison of L<sub>ct</sub> among noise sources

Table 2 shows the  $L_{ct}$  values of each dataset, and Figure 2 presents the distributions of  $L_{ct}$  for each noise source. The  $L_{ct}$  distributions clearly differed among noise sources, and the modes of  $L_{ct}$  for road traffic, conventional railway, high-speed railway, and military aircraft noises were 75–80 dB, 65–70 dB, 60–65 dB, and 50–55 dB, respectively. The  $L_{ct}$  values from the two surveys of civil aircraft noise were located within the 55–60-dB noise class.

Table 3 and Figure 3 present the  $L_{ct}$  mean and standard deviation values for each noise source. The mean  $L_{ct}$  value was the highest for road traffic, followed by conventional railway, high-speed railway, civil aircraft, and military aircraft noises, in descending order. The difference in mean  $L_{ct}$  between road traffic and conventional railway was about 5 dB, although ISO 1996-1:2016 Annex E [1] indicates that the difference in mean  $L_{ct}$  between road traffic and high-vibration conventional railway is 2.5 dB. Because the data in the present study are composed of only respondents living in detached houses, this larger discrepancy in the Japanese data may be a consequence of the vulnerability of detached houses near railroads to vibrations from trains. According to ISO 1996-1:2016 Annex A [1], limited data suggest quite large differences in the annoyance response rate between high-speed railway and conventional railway noises. In this study, the differences in mean  $L_{ct}$  between high-speed railway and road traffic and between conventional railway and road traffic were about 10 dB and 5 dB, respectively. The present results support the suggestion of positive adjustment to conventional railway noise for high-speed railway noise. The differences in mean  $L_{ct}$  between

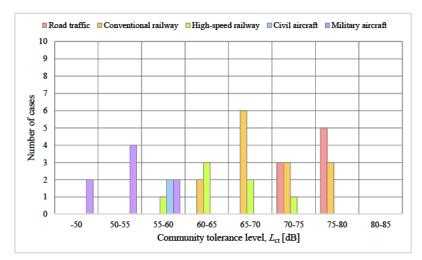
road traffic and civil aircraft and between road traffic and military aircraft were about 17 dB and 25 dB, respectively. These differences were quite larger than the value of typical level adjustment for aircraft noise to road traffic noise, that is, 5–8 dB, as indicated by ISO 1996-1:2016 Annex A [1].

The mean  $L_{ct}$  values that were calculated from the survey using the ICBEN 5-point verbal scale for road traffic, conventional railway, and high-speed railway noises were slightly lower than those estimated from the all datasets shown in Table 2. These differences are discussed later, incorporating temporal trends in  $L_{ct}$ .



**Figure 1:** Exposure–response relationships between  $L_{dn}$  and %HA for each noise source and in each data-set derived from the SASDA and other Japanese surveys. Red curves and filled data points indicate the surveys that used the ICBEN 5-point verbal scale, and black dotted curves and unfilled data points indicate the surveys that used other scales.

1     JPN002CR(1)     annoyed     4-point     71.0     0.96       2     JPN002CR(2)     annoyed     5-point     72.6     0.94       3     JPN002CR(3)     annoyed     6-point     77.6     0.90       4     JPN002CR(4)     annoyed     7-point     77.0     0.89       5     JPN003RT     annoyed     4-point     76.0     0.91       7     JPN005RT     annoyed     4-point     76.0     0.93       8     JPN006CR     unbearable     5-point     77.6     0.88       9     JPN007RT     annoyed     4-point     70.0     0.94       10     JPN007RT     annoyed     4-point     69.6     0.89       13     JPN011RT     bothered, disturbed, or annoyed     4-point     69.6     0.82       14     JPN012CR(2)     bothered, disturbed, or annoyed     4-point     69.6     0.89       15     JPN014CR(1)     uncomfortable     5-point ICBEN     66.6     0.97       18     JPN014CR(2)	Dataset No.	Survey ID	Descriptors	Point scale	<i>L</i> <sub>ct</sub> [dB]	R <sup>2</sup>
3     JPN02CR(3)     annoyed     6-point     77.6     0.90       4     JPN002CR(4)     annoyed     7-point     77.0     0.89       5     JPN003RT     annoyed     4-point     77.0     0.93       6     JPN004HR     unbearable     5-point     67.6     0.91       7     JPN005RT     annoyed     4-point     76.0     0.93       8     JPN006CR     unbearable     5-point     79.6     0.88       9     JPN007RT     annoyed     4-point     69.0     0.92       10     JPN012CR(1)     annoyed     4-point     63.3     0.90       13     JPN012CR(2)     bothered, disturbed, or annoyed     4-point     63.3     0.90       14     JPN012CR(3)     bothered, disturbed, or annoyed     5-point ICBEN     64.6     0.98       16     JPN014CR(1)     uncomfortable     5-point ICBEN     66.6     0.97       18     JPN014CR(2)     annoyed     5-point ICBEN     65.6     0.97       18     JPN0	1	JPN002CR(1)	annoyed	4-point	71.0	0.96
4     JPN002CR(4)     annoyed     7-point     77.0     0.89       5     JPN003RT     annoyed     4-point     77.0     0.93       6     JPN004HR     unbearable     5-point     67.6     0.91       7     JPN005RT     annoyed     4-point     76.0     0.93       8     JPN007RT     annoyed     4-point     79.0     0.94       10     JPN009RT     unbearable     5-point     77.3     0.95       11     JPN012CR(1)     annoyed     4-point     68.0     0.92       12     JPN012CR(2)     bothered, disturbed, or annoyed     4-point     63.3     0.90       13     JPN012CR(2)     bothered, disturbed, or annoyed     5-point ICBEN     64.3     0.73       15     JPN014CR(2)     annoyed     5-point ICBEN     66.3     0.97       17     JPN014CR(2)     annoyed     5-point ICBEN     66.6     0.92       17     JPN014CR(3)     bothered, disturbed, or annoyed     5-point ICBEN     66.6     0.92       <	2	JPN002CR(2)	annoyed	5-point	72.6	0.94
5     JPN003RT     annoyed     4-point     77.0     0.93       6     JPN004HR     unbearable     5-point     67.6     0.91       7     JPN005RT     annoyed     4-point     76.0     0.93       8     JPN006CR     unbearable     5-point     79.6     0.88       9     JPN007RT     annoyed     4-point     79.0     0.94       10     JPN009RT     unbearable     5-point     77.3     0.95       11     JPN011RT     bothered, disturbed, or annoyed     4-point     69.6     0.89       13     JPN012CR(1)     annoyed     4-point     63.3     0.90       14     JPN012CR(2)     bothered, disturbed, or annoyed     5-point ICBEN     64.3     0.73       15     JPN013R     bothered     5-point ICBEN     66.3     0.97       17     JPN014CR(2)     annoyed     5-point ICBEN     66.6     0.92       17     JPN014CR(3)     bothered, disturbed, or annoyed     5-point ICBEN     65.6     0.97       19<	3	JPN002CR(3)	annoyed	6-point	77.6	0.90
6     JPN004HR     unbearable     5-point     67.6     0.91       7     JPN005RT     annoyed     4-point     76.0     0.93       8     JPN007RT     annoyed     4-point     79.6     0.88       9     JPN007RT     annoyed     4-point     79.0     0.94       10     JPN009RT     unbearable     5-point     77.3     0.95       11     JPN011RT     bothered, disturbed, or annoyed     4-point     68.6     0.89       13     JPN012CR(2)     bothered, disturbed, or annoyed     4-point     63.3     0.90       14     JPN012CR(3)     bothered, disturbed, or annoyed     5-point ICBEN     64.3     0.73       15     JPN014CR(1)     uncomfortable     5-point ICBEN     66.6     0.97       17     JPN014CR(2)     annoyed     5-point ICBEN     66.6     0.97       18     JPN014CR(3)     bothered, disturbed, or annoyed     5-point ICBEN     65.0     0.99       20     JPN014CR(4)     bothered, disturbed, or annoyed     5-point ICBEN     65	4	JPN002CR(4)	annoyed	7-point	77.0	0.89
7     JPN005RT     annoyed     4-point     76.0     0.93       8     JPN006CR     unbearable     5-point     79.6     0.88       9     JPN007RT     annoyed     4-point     79.0     0.94       10     JPN009RT     unbearable     5-point     77.3     0.95       11     JPN011RT     bothered, disturbed, or annoyed     4-point     69.6     0.89       13     JPN012CR(1)     annoyed     4-point     63.3     0.90       14     JPN012CR(2)     bothered, disturbed, or annoyed     5-point ICBEN     64.3     0.73       15     JPN013LR     bothered     5-point ICBEN     66.3     0.97       16     JPN014CR(1)     uncomfortable     5-point ICBEN     66.3     0.97       17     JPN014CR(2)     annoyed     5-point ICBEN     66.4     0.92       20     JPN014CR(3)     bothered, disturbed, or annoyed     5-point ICBEN     66.6     0.92       21     JPN014CR(4)     bothered, disturbed, or annoyed     5-point ICBEN     76.0	5	JPN003RT	annoyed	4-point	77.0	0.93
8     JPN006CR     unbearable     5-point     79.6     0.88       9     JPN007RT     annoyed     4-point     79.0     0.94       10     JPN009RT     unbearable     5-point     77.3     0.95       11     JPN012CR(1)     annoyed     4-point     69.6     0.89       12     JPN012CR(2)     bothered, disturbed, or annoyed     4-point     63.3     0.90       14     JPN012CR(2)     bothered, disturbed, or annoyed     5-point ICBEN     64.3     0.73       15     JPN013HR     bothered, disturbed, or annoyed     5-point ICBEN     66.3     0.97       16     JPN014CR(1)     uncomfortable     5-point ICBEN     66.6     0.92       17     JPN014CR(2)     annoyed     5-point ICBEN     66.6     0.92       20     JPN014CR(3)     bothered, disturbed, or annoyed     5-point ICBEN     65.6     0.97       19     JPN014CR(4)     bothered, disturbed, or annoyed     5-point ICBEN     57.6     0.96       21     JPN014GRT     bothered, disturbed, or annoyed	6	JPN004HR	unbearable	5-point	67.6	0.91
9     JPN007RT     annoyed     4-point     79.0     0.94       10     JPN009RT     unbearable     5-point     77.3     0.95       11     JPN011RT     bothered, disturbed, or annoyed     5-point ICBEN     76.0     0.92       12     JPN012CR(1)     annoyed     4-point     69.6     0.89       13     JPN012CR(2)     bothered, disturbed, or annoyed     4-point     63.3     0.90       14     JPN012CR(3)     bothered, disturbed, or annoyed     5-point ICBEN     64.3     0.73       15     JPN014CR(1)     uncomfortable     5-point ICBEN     66.3     0.97       18     JPN014CR(3)     bothered, disturbed, or annoyed     5-point ICBEN     66.6     0.92       20     JPN014CR(3)     bothered, disturbed, or annoyed     5-point ICBEN     65.0     0.99       21     JPN014CR(4)     bothered, disturbed, or annoyed     5-point ICBEN     65.0     0.99       22     JPN014R     bothered, disturbed, or annoyed     5-point ICBEN     65.0     0.99       23     JPN014NC	7	JPN005RT	annoyed	4-point	76.0	0.93
10     JPN009RT     unbearable     5-point     77.3     0.95       11     JPN011RT     bothered, disturbed, or annoyed     5-point ICBEN     76.0     0.92       12     JPN012CR(1)     annoyed     4-point     69.6     0.89       13     JPN012CR(2)     bothered, disturbed, or annoyed     4-point     63.3     0.90       14     JPN012CR(3)     bothered, disturbed, or annoyed     5-point ICBEN     64.3     0.73       15     JPN014CR(1)     uncomfortable     5-point ICBEN     69.0     0.99       17     JPN014CR(2)     annoyed     5-point ICBEN     66.3     0.97       18     JPN014CR(3)     bothered, disturbed, or annoyed     5-point ICBEN     65.6     0.92       20     JPN014RT     bothered, disturbed, or annoyed     5-point ICBEN     74.0     0.93       21     JPN016RT     bothered, disturbed, or annoyed     5-point ICBEN     65.0     0.99       23     JPN018HR     bothered, disturbed, or annoyed     5-point ICBEN     50.0     0.33       25     JPN021MS (C	8	JPN006CR	unbearable	5-point	79.6	0.88
11     JPN011RT     bothered, disturbed, or annoyed     5-point ICBEN     76.0     0.92       12     JPN012CR(1)     annoyed     4-point     69.6     0.89       13     JPN012CR(2)     bothered, disturbed, or annoyed     4-point     63.3     0.90       14     JPN012CR(3)     bothered, disturbed, or annoyed     5-point ICBEN     64.3     0.73       15     JPN014CR(1)     uncomfortable     5-point ICBEN     66.3     0.97       17     JPN014CR(2)     annoyed     5-point ICBEN     66.3     0.97       18     JPN014CR(3)     bothered, disturbed, or annoyed     5-point ICBEN     65.6     0.97       19     JPN014CR(4)     bothered, disturbed, or annoyed     5-point ICBEN     65.6     0.92       20     JPN016RT     bothered, disturbed, or annoyed     5-point ICBEN     74.0     0.93       21     JPN017CR     bothered, disturbed, or annoyed     5-point ICBEN     65.0     0.99       23     JPN018HR     bothered, disturbed, or annoyed     5-point ICBEN     50.0     0.33       2	9	JPN007RT	annoyed	4-point	79.0	0.94
12     JPN012CR(1)     annoyed     4-point     69.6     0.89       13     JPN012CR(2)     bothered, disturbed, or annoyed     4-point     63.3     0.90       14     JPN012CR(3)     bothered, disturbed, or annoyed     5-point ICBEN     64.3     0.73       15     JPN014CR(1)     uncomfortable     5-point ICBEN     64.3     0.99       16     JPN014CR(2)     annoyed     5-point ICBEN     66.3     0.97       18     JPN014CR(3)     bothered, disturbed, or annoyed     5-point ICBEN     66.6     0.92       20     JPN014CR(3)     bothered, disturbed, or annoyed     5-point ICBEN     68.6     0.92       21     JPN014CR     bothered, disturbed, or annoyed     5-point ICBEN     7.6     0.96       22     JPN014CR     bothered, disturbed, or annoyed     5-point ICBEN     7.6     0.96       23     JPN017CR     bothered, disturbed, or annoyed     5-point ICBEN     65.0     0.93       24     JPN019CA     bothered, disturbed, or annoyed     5-point ICBEN     62.3     0.96       25<	10	JPN009RT	unbearable	5-point	77.3	0.95
13     JPN012CR(2)     bothered, disturbed, or annoyed     4-point     63.3     0.90       14     JPN012CR(3)     bothered, disturbed, or annoyed     5-point ICBEN     64.3     0.73       15     JPN013HR     bothered     5-point ICBEN     64.3     0.73       16     JPN014CR(1)     uncomfortable     5-point ICBEN     69.0     0.99       17     JPN014CR(2)     annoyed     5-point ICBEN     66.3     0.97       18     JPN014CR(3)     bothered, disturbed, or annoyed     5-point ICBEN     65.6     0.97       19     JPN014CR(4)     bothered, disturbed, or annoyed     5-point ICBEN     65.6     0.92       20     JPN014CR     bothered, disturbed, or annoyed     5-point ICBEN     7.6     0.96       21     JPN017CR     bothered, disturbed, or annoyed     5-point ICBEN     65.0     0.99       23     JPN018HR     bothered, disturbed, or annoyed     5-point ICBEN     62.3     0.96       24     JPN021MS     bothered, disturbed, or annoyed     5-point ICBEN     70.0     0.93 <t< td=""><td>11</td><td>JPN011RT</td><td>bothered, disturbed, or annoyed</td><td>5-point ICBEN</td><td>76.0</td><td>0.92</td></t<>	11	JPN011RT	bothered, disturbed, or annoyed	5-point ICBEN	76.0	0.92
14     JPN012CR(3)     bothered, disturbed, or annoyed     5-point ICBEN     64.3     0.73       15     JPN013HR     bothered     5-point ICBEN     61.6     0.98       16     JPN014CR(1)     uncomfortable     5-point ICBEN     66.3     0.97       17     JPN014CR(2)     annoyed     5-point ICBEN     66.3     0.97       18     JPN014CR(3)     bothered, disturbed, or annoyed     5-point ICBEN     66.6     0.92       20     JPN014CR(4)     bothered     5-point ICBEN     68.6     0.92       21     JPN016RT     bothered, disturbed, or annoyed     5-point ICBEN     74.0     0.93       22     JPN017CR     bothered, disturbed, or annoyed     5-point ICBEN     65.0     0.99       23     JPN018HR     bothered, disturbed, or annoyed     5-point ICBEN     62.3     0.96       24     JPN020MA     bothered, disturbed, or annoyed     5-point ICBEN     74.3     0.92       26     JPN021MS(CR)     bothered     5-point ICBEN     74.3     0.02       29     JPN022A	12	JPN012CR(1)	annoyed	4-point	69.6	0.89
15     JPN013HR     bothered     5-point ICBEN     61.6     0.98       16     JPN014CR(1)     uncomfortable     5-point ICBEN     69.0     0.99       17     JPN014CR(2)     annoyed     5-point ICBEN     66.3     0.97       18     JPN014CR(3)     bothered, disturbed, or annoyed     5-point ICBEN     65.6     0.97       19     JPN014CR(4)     bothered     5-point ICBEN     68.6     0.92       20     JPN015HR     bothered, disturbed, or annoyed     5-point ICBEN     76.6     0.96       21     JPN016RT     bothered, disturbed, or annoyed     5-point ICBEN     74.0     0.93       22     JPN017CR     bothered, disturbed, or annoyed     5-point ICBEN     65.0     0.99       23     JPN018HR     bothered, disturbed, or annoyed     5-point ICBEN     62.3     0.92       24     JPN020MA     bothered, disturbed, or annoyed     5-point ICBEN     74.3     0.92       26     JPN021MS(CR)     bothered, disturbed, or annoyed     5-point ICBEN     74.3     0.02       29	13	JPN012CR(2)	bothered, disturbed, or annoyed	4-point	63.3	0.90
16     JPN014CR(1)     uncomfortable     5-point ICBEN     69.0     0.99       17     JPN014CR(2)     annoyed     5-point ICBEN     66.3     0.97       18     JPN014CR(3)     bothered, disturbed, or annoyed     5-point ICBEN     65.6     0.97       19     JPN014CR(4)     bothered     5-point ICBEN     68.6     0.92       20     JPN016RT     bothered, disturbed, or annoyed     5-point ICBEN     57.6     0.96       21     JPN016RT     bothered, disturbed, or annoyed     5-point ICBEN     74.0     0.93       22     JPN017CR     bothered, disturbed, or annoyed     5-point ICBEN     65.0     0.99       23     JPN019CA     bothered, disturbed, or annoyed     5-point ICBEN     62.3     0.96       24     JPN021MS(RT)     bothered, or annoyed     5-point ICBEN     70.0     0.93       25     JPN021MS(RT)     bothered     5-point ICBEN     70.3     0.96       28     JPN0221MS(CR)     bothered, disturbed, or annoyed     5-point ICBEN     77.3     0.93       30 <t< td=""><td>14</td><td>JPN012CR(3)</td><td>bothered, disturbed, or annoyed</td><td>5-point ICBEN</td><td>64.3</td><td>0.73</td></t<>	14	JPN012CR(3)	bothered, disturbed, or annoyed	5-point ICBEN	64.3	0.73
17     JPN014CR(2)     annoyed     5-point ICBEN     66.3     0.97       18     JPN014CR(3)     bothered, disturbed, or annoyed     5-point ICBEN     65.6     0.97       19     JPN014CR(4)     bothered     5-point ICBEN     68.6     0.92       20     JPN015HR     bothered, disturbed, or annoyed     5-point ICBEN     57.6     0.96       21     JPN016RT     bothered, disturbed, or annoyed     5-point ICBEN     74.0     0.93       22     JPN017CR     bothered, disturbed, or annoyed     5-point ICBEN     65.0     0.99       23     JPN019CA     bothered, disturbed, or annoyed     5-point ICBEN     62.3     0.96       24     JPN02MA     bothered, disturbed, or annoyed     5-point ICBEN     70.0     0.33       25     JPN021MS(RT)     bothered     5-point ICBEN     70.0     0.93       27     JPN021MS(CR)     bothered, disturbed, or annoyed     5-point ICBEN     74.3     0.02       28     JPN022MR     bothered, disturbed, or annoyed     5-point ICBEN     77.3     0.93 <t< td=""><td>15</td><td>JPN013HR</td><td>bothered</td><td>5-point ICBEN</td><td>61.6</td><td>0.98</td></t<>	15	JPN013HR	bothered	5-point ICBEN	61.6	0.98
18     JPN014CR(3)     bothered, disturbed, or annoyed     5-point ICBEN     65.6     0.97       19     JPN014CR(4)     bothered     5-point ICBEN     68.6     0.92       20     JPN015HR     bothered, disturbed, or annoyed     5-point ICBEN     57.6     0.96       21     JPN016RT     bothered, disturbed, or annoyed     5-point ICBEN     74.0     0.93       22     JPN017CR     bothered, disturbed, or annoyed     5-point ICBEN     65.0     0.99       23     JPN019CA     bothered, disturbed, or annoyed     5-point ICBEN     62.3     0.96       24     JPN019CA     bothered, disturbed, or annoyed     5-point ICBEN     59.0     0.33       25     JPN021MS (RT)     bothered     5-point ICBEN     70.0     0.93       27     JPN021MS(CR)     bothered, disturbed, or annoyed     5-point ICBEN     74.3     0.02       29     JPN022AR     bothered, disturbed, or annoyed     5-point ICBEN     73.3     0.93       31     2014_HR     bothered, disturbed, or annoyed     5-point ICBEN     64.3     1.00 <td>16</td> <td>JPN014CR(1)</td> <td>uncomfortable</td> <td>5-point ICBEN</td> <td>69.0</td> <td>0.99</td>	16	JPN014CR(1)	uncomfortable	5-point ICBEN	69.0	0.99
19     JPN014CR(4)     bothered     5-point ICBEN     68.6     0.92       20     JPN015HR     bothered, disturbed, or annoyed     5-point ICBEN     57.6     0.96       21     JPN016RT     bothered, disturbed, or annoyed     5-point ICBEN     74.0     0.93       22     JPN017CR     bothered, disturbed, or annoyed     5-point ICBEN     65.0     0.99       23     JPN018HR     bothered, disturbed, or annoyed     5-point ICBEN     62.3     0.96       24     JPN019CA     bothered, disturbed, or annoyed     5-point ICBEN     59.0     0.33       25     JPN020MA     bothered, disturbed, or annoyed     5-point ICBEN     70.0     0.93       26     JPN021MS(CR)     bothered     5-point ICBEN     70.3     0.96       28     JPN021MS(CR)     bothered, disturbed, or annoyed     5-point ICBEN     74.3     0.02       29     JPN023CA     bothered, disturbed, or annoyed     5-point ICBEN     57.3     0.93       30     2014_HR     bothered, disturbed, or annoyed     5-point ICBEN     67.3     0.80	17	JPN014CR(2)	annoyed	5-point ICBEN	66.3	0.97
20JPN015HRbothered, disturbed, or annoyed5-point ICBEN57.60.9621JPN016RTbothered, disturbed, or annoyed5-point ICBEN74.00.9322JPN017CRbothered, disturbed, or annoyed5-point ICBEN65.00.9923JPN018HRbothered, disturbed, or annoyed5-point ICBEN62.30.9624JPN019CAbothered, disturbed, or annoyed5-point ICBEN59.00.3325JPN020MAbothered, disturbed, or annoyed5-point ICBEN45.30.9226JPN021MS(RT)bothered5-point ICBEN70.00.9327JPN021MS(CR)bothered, disturbed, or annoyed5-point ICBEN70.30.9628JPN022HRbothered, disturbed, or annoyed5-point ICBEN74.30.0229JPN023CAbothered, disturbed, or annoyed5-point ICBEN57.30.93302014_HRbothered, disturbed, or annoyed5-point ICBEN64.31.00312017_HRbothered, disturbed, or annoyed5-point ICBEN51.60.96332016_MA(1)bothered, disturbed, or annoyed5-point ICBEN51.60.96342016_MA(2)bothered, disturbed, or annoyed5-point ICBEN54.60.96352016_MA(3)bothered, disturbed, or annoyed5-point ICBEN54.60.96362016_MA(4)bothered, disturbed, or annoyed5-point ICBEN52.30.63362016_MA(5)bothered,	18	JPN014CR(3)	bothered, disturbed, or annoyed	5-point ICBEN	65.6	0.97
21JPN016RTbothered, disturbed, or annoyed5-point ICBEN74.00.9322JPN017CRbothered, disturbed, or annoyed5-point ICBEN65.00.9923JPN018HRbothered, disturbed, or annoyed5-point ICBEN62.30.9624JPN019CAbothered, disturbed, or annoyed5-point ICBEN59.00.3325JPN020MAbothered, disturbed, or annoyed5-point ICBEN45.30.9226JPN021MS(RT)bothered5-point ICBEN70.00.9327JPN021MS(CR)bothered5-point ICBEN70.30.9628JPN022HRbothered, disturbed, or annoyed5-point ICBEN74.30.0229JPN023CAbothered, disturbed, or annoyed5-point ICBEN57.30.93302014_HRbothered, disturbed, or annoyed5-point ICBEN64.31.00312017_HRbothered, disturbed, or annoyed5-point ICBEN51.60.96332016_MA(1)bothered, disturbed, or annoyed5-point ICBEN51.60.96342016_MA(2)bothered, disturbed, or annoyed5-point ICBEN59.30.88342016_MA(3)bothered, disturbed, or annoyed5-point ICBEN52.30.63362016_MA(4)bothered, disturbed, or annoyed5-point ICBEN52.30.63362016_MA(5)bothered, disturbed, or annoyed5-point ICBEN51.60.97372016_MA(6)bothered, disturbed, or annoye	19	JPN014CR(4)	bothered	5-point ICBEN	68.6	0.92
22     JPN017CR     bothered, disturbed, or annoyed     5-point ICBEN     65.0     0.99       23     JPN018HR     bothered, disturbed, or annoyed     5-point ICBEN     62.3     0.96       24     JPN019CA     bothered, disturbed, or annoyed     5-point ICBEN     59.0     0.33       25     JPN020MA     bothered, disturbed, or annoyed     5-point ICBEN     45.3     0.92       26     JPN021MS(RT)     bothered     5-point ICBEN     70.0     0.93       27     JPN021MS(CR)     bothered     5-point ICBEN     70.3     0.96       28     JPN022HR     bothered, disturbed, or annoyed     5-point ICBEN     74.3     0.02       29     JPN023CA     bothered, disturbed, or annoyed     5-point ICBEN     57.3     0.93       30     2014_HR     bothered, disturbed, or annoyed     5-point ICBEN     64.3     1.00       31     2017_HR     bothered, disturbed, or annoyed     5-point ICBEN     51.6     0.96       33     2016_MA(1)     bothered, disturbed, or annoyed     5-point ICBEN     51.6     0.96	20	JPN015HR	bothered, disturbed, or annoyed	5-point ICBEN	57.6	0.96
23JPN018HRbothered, disturbed, or annoyed5-point ICBEN62.30.9624JPN019CAbothered, disturbed, or annoyed5-point ICBEN59.00.3325JPN020MAbothered, disturbed, or annoyed5-point ICBEN45.30.9226JPN021MS(RT)bothered5-point ICBEN70.00.9327JPN021MS(CR)bothered5-point ICBEN70.30.9628JPN022HRbothered, disturbed, or annoyed5-point ICBEN74.30.0229JPN023CAbothered, disturbed, or annoyed5-point ICBEN57.30.93302014_HRbothered, disturbed, or annoyed5-point ICBEN64.31.00312017_HRbothered, disturbed, or annoyed5-point ICBEN67.30.80322016_MA(1)bothered, disturbed, or annoyed5-point ICBEN51.60.96332016_MA(2)bothered, disturbed, or annoyed5-point ICBEN59.30.88342016_MA(3)bothered, disturbed, or annoyed5-point ICBEN54.60.96352016_MA(4)bothered, disturbed, or annoyed5-point ICBEN52.30.63362016_MA(5)bothered, disturbed, or annoyed5-point ICBEN51.60.81372016_MA(6)bothered, disturbed, or annoyed5-point ICBEN51.60.97372016_MA(6)bothered, disturbed, or annoyed5-point ICBEN51.60.81	21	JPN016RT	bothered, disturbed, or annoyed	5-point ICBEN	74.0	0.93
24JPN019CAbothered, disturbed, or annoyed5-point ICBEN59.00.3325JPN020MAbothered, disturbed, or annoyed5-point ICBEN45.30.9226JPN021MS(RT)bothered5-point ICBEN70.00.9327JPN021MS(CR)bothered5-point ICBEN70.30.9628JPN022HRbothered, disturbed, or annoyed5-point ICBEN74.30.0229JPN023CAbothered, disturbed, or annoyed5-point ICBEN57.30.93302014_HRbothered, disturbed, or annoyed5-point ICBEN64.31.00312017_HRbothered, disturbed, or annoyed5-point ICBEN67.30.80322016_MA(1)bothered, disturbed, or annoyed5-point ICBEN51.60.96332016_MA(2)bothered, disturbed, or annoyed5-point ICBEN51.60.96352016_MA(3)bothered, disturbed, or annoyed5-point ICBEN54.60.96362016_MA(5)bothered, disturbed, or annoyed5-point ICBEN52.30.63362016_MA(6)bothered, disturbed, or annoyed5-point ICBEN52.30.63372016_MA(6)bothered, disturbed, or annoyed5-point ICBEN51.60.97	22	JPN017CR	bothered, disturbed, or annoyed	5-point ICBEN	65.0	0.99
25JPN020MAbothered, disturbed, or annoyed5-point ICBEN45.30.9226JPN021MS(RT)bothered5-point ICBEN70.00.9327JPN021MS(CR)bothered5-point ICBEN70.30.9628JPN022HRbothered, disturbed, or annoyed5-point ICBEN74.30.0229JPN023CAbothered, disturbed, or annoyed5-point ICBEN57.30.93302014_HRbothered, disturbed, or annoyed5-point ICBEN64.31.00312017_HRbothered, disturbed, or annoyed5-point ICBEN67.30.80322016_MA(1)bothered, disturbed, or annoyed5-point ICBEN51.60.96332016_MA(2)bothered, disturbed, or annoyed5-point ICBEN59.30.88342016_MA(3)bothered, disturbed, or annoyed5-point ICBEN54.60.96352016_MA(4)bothered, disturbed, or annoyed5-point ICBEN52.30.63362016_MA(5)bothered, disturbed, or annoyed5-point ICBEN52.30.63372016_MA(6)bothered, disturbed, or annoyed5-point ICBEN51.60.81	23	JPN018HR	bothered, disturbed, or annoyed	5-point ICBEN	62.3	0.96
26JPN021MS(RT)bothered5-point ICBEN70.00.9327JPN021MS(CR)bothered5-point ICBEN70.30.9628JPN022HRbothered, disturbed, or annoyed5-point ICBEN74.30.0229JPN023CAbothered, disturbed, or annoyed5-point ICBEN57.30.93302014_HRbothered, disturbed, or annoyed5-point ICBEN64.31.00312017_HRbothered, disturbed, or annoyed5-point ICBEN67.30.80322016_MA(1)bothered, disturbed, or annoyed5-point ICBEN51.60.96332016_MA(2)bothered, disturbed, or annoyed5-point ICBEN59.30.88342016_MA(3)bothered, disturbed, or annoyed5-point ICBEN54.60.96352016_MA(4)bothered, disturbed, or annoyed5-point ICBEN52.30.63362016_MA(5)bothered, disturbed, or annoyed5-point ICBEN52.30.63372016_MA(6)bothered, disturbed, or annoyed5-point ICBEN51.60.81	24	JPN019CA	bothered, disturbed, or annoyed	5-point ICBEN	59.0	0.33
27JPN021MS(CR)bothered5-point ICBEN70.30.9628JPN022HRbothered, disturbed, or annoyed5-point ICBEN74.30.0229JPN023CAbothered, disturbed, or annoyed5-point ICBEN57.30.93302014_HRbothered, disturbed, or annoyed5-point ICBEN64.31.00312017_HRbothered, disturbed, or annoyed5-point ICBEN67.30.80322016_MA(1)bothered, disturbed, or annoyed5-point ICBEN51.60.96332016_MA(2)bothered, disturbed, or annoyed5-point ICBEN59.30.88342016_MA(3)bothered, disturbed, or annoyed5-point ICBEN54.60.96352016_MA(4)bothered, disturbed, or annoyed5-point ICBEN52.30.63362016_MA(5)bothered, disturbed, or annoyed5-point ICBEN49.60.97372016_MA(6)bothered, disturbed, or annoyed5-point ICBEN51.60.81	25	JPN020MA	bothered, disturbed, or annoyed	5-point ICBEN	45.3	0.92
28JPN022HRbothered, disturbed, or annoyed5-point ICBEN74.30.0229JPN023CAbothered, disturbed, or annoyed5-point ICBEN57.30.93302014_HRbothered, disturbed, or annoyed5-point ICBEN64.31.00312017_HRbothered, disturbed, or annoyed5-point ICBEN67.30.80322016_MA(1)bothered, disturbed, or annoyed5-point ICBEN51.60.96332016_MA(2)bothered, disturbed, or annoyed5-point ICBEN59.30.88342016_MA(3)bothered, disturbed, or annoyed5-point ICBEN54.60.96352016_MA(4)bothered, disturbed, or annoyed5-point ICBEN52.30.63362016_MA(5)bothered, disturbed, or annoyed5-point ICBEN49.60.97372016_MA(6)bothered, disturbed, or annoyed5-point ICBEN51.60.81	26	JPN021MS(RT)	bothered	5-point ICBEN	70.0	0.93
29JPN023CAbothered, disturbed, or annoyed5-point ICBEN57.30.93302014_HRbothered, disturbed, or annoyed5-point ICBEN64.31.00312017_HRbothered, disturbed, or annoyed5-point ICBEN67.30.80322016_MA(1)bothered, disturbed, or annoyed5-point ICBEN51.60.96332016_MA(2)bothered, disturbed, or annoyed5-point ICBEN59.30.88342016_MA(3)bothered, disturbed, or annoyed5-point ICBEN54.60.96352016_MA(4)bothered, disturbed, or annoyed5-point ICBEN52.30.63362016_MA(5)bothered, disturbed, or annoyed5-point ICBEN49.60.97372016_MA(6)bothered, disturbed, or annoyed5-point ICBEN51.60.81	27	JPN021MS(CR)	bothered	5-point ICBEN	70.3	0.96
302014_HRbothered, disturbed, or annoyed5-point ICBEN64.31.00312017_HRbothered, disturbed, or annoyed5-point ICBEN67.30.80322016_MA(1)bothered, disturbed, or annoyed5-point ICBEN51.60.96332016_MA(2)bothered, disturbed, or annoyed5-point ICBEN59.30.88342016_MA(3)bothered, disturbed, or annoyed5-point ICBEN54.60.96352016_MA(4)bothered, disturbed, or annoyed5-point ICBEN52.30.63362016_MA(5)bothered, disturbed, or annoyed5-point ICBEN49.60.97372016_MA(6)bothered, disturbed, or annoyed5-point ICBEN51.60.81	28	JPN022HR	bothered, disturbed, or annoyed	5-point ICBEN	74.3	0.02
312017_HRbothered, disturbed, or annoyed5-point ICBEN67.30.80322016_MA(1)bothered, disturbed, or annoyed5-point ICBEN51.60.96332016_MA(2)bothered, disturbed, or annoyed5-point ICBEN59.30.88342016_MA(3)bothered, disturbed, or annoyed5-point ICBEN54.60.96352016_MA(4)bothered, disturbed, or annoyed5-point ICBEN52.30.63362016_MA(5)bothered, disturbed, or annoyed5-point ICBEN49.60.97372016_MA(6)bothered, disturbed, or annoyed5-point ICBEN51.60.81	29	JPN023CA	bothered, disturbed, or annoyed	5-point ICBEN	57.3	0.93
322016_MA(1)bothered, disturbed, or annoyed5-point ICBEN51.60.96332016_MA(2)bothered, disturbed, or annoyed5-point ICBEN59.30.88342016_MA(3)bothered, disturbed, or annoyed5-point ICBEN54.60.96352016_MA(4)bothered, disturbed, or annoyed5-point ICBEN52.30.63362016_MA(5)bothered, disturbed, or annoyed5-point ICBEN49.60.97372016_MA(6)bothered, disturbed, or annoyed5-point ICBEN51.60.81	30	2014_HR	bothered, disturbed, or annoyed	5-point ICBEN	64.3	1.00
332016_MA(2)bothered, disturbed, or annoyed5-point ICBEN59.30.88342016_MA(3)bothered, disturbed, or annoyed5-point ICBEN54.60.96352016_MA(4)bothered, disturbed, or annoyed5-point ICBEN52.30.63362016_MA(5)bothered, disturbed, or annoyed5-point ICBEN49.60.97372016_MA(6)bothered, disturbed, or annoyed5-point ICBEN51.60.81	31	2017_HR	bothered, disturbed, or annoyed	5-point ICBEN	67.3	0.80
342016_MA(3)bothered, disturbed, or annoyed5-point ICBEN54.60.96352016_MA(4)bothered, disturbed, or annoyed5-point ICBEN52.30.63362016_MA(5)bothered, disturbed, or annoyed5-point ICBEN49.60.97372016_MA(6)bothered, disturbed, or annoyed5-point ICBEN51.60.81	32	2016_MA(1)	bothered, disturbed, or annoyed	5-point ICBEN	51.6	0.96
352016_MA(4)bothered, disturbed, or annoyed5-point ICBEN52.30.63362016_MA(5)bothered, disturbed, or annoyed5-point ICBEN49.60.97372016_MA(6)bothered, disturbed, or annoyed5-point ICBEN51.60.81	33	2016_MA(2)	bothered, disturbed, or annoyed	5-point ICBEN	59.3	0.88
362016_MA(5)bothered, disturbed, or annoyed5-point ICBEN49.60.97372016_MA(6)bothered, disturbed, or annoyed5-point ICBEN51.60.81	34	2016_MA(3)	bothered, disturbed, or annoyed	5-point ICBEN	54.6	0.96
37 2016_MA(6) bothered, disturbed, or annoyed 5-point ICBEN 51.6 0.81	35	2016_MA(4)	bothered, disturbed, or annoyed	5-point ICBEN	52.3	0.63
	36	2016_MA(5)	bothered, disturbed, or annoyed	5-point ICBEN	49.6	0.97
38 2016_MA(7) bothered, disturbed, or annoyed 5-point ICBEN 56.0 0.93	37	2016_MA(6)	bothered, disturbed, or annoyed	5-point ICBEN	51.6	0.81
	38	2016_MA(7)	bothered, disturbed, or annoyed	5-point ICBEN	56.0	0.93



**Figure 2:** Distributions of  $L_{ct}$  values from each noise source (N = 39 total, 8 road traffic, 14 conventional railway, 7 high-speed railway, 2 civil aircraft, and 8 military aircraft survey datasets)

		All	Road traffic	Conventional railway	High-speed railway	Civil aircraft	Military aircraft
	Mean	66.0	75.2	70.0	65.0	58.2	52.5
All datasets	S.D.	9.16	2.89	5.15	5.36	-	4.22
	Ν	39	8	14	7	2	8
	Mean	62.0	73.3	67.0	64.6	58.2	52.5
ICBEN scale only	S.D.	8.22	3.06	2.28	5.74	-	4.22
	N	26	3	7	6	2	8

#### Table 3: Mean Lct values among noise sources

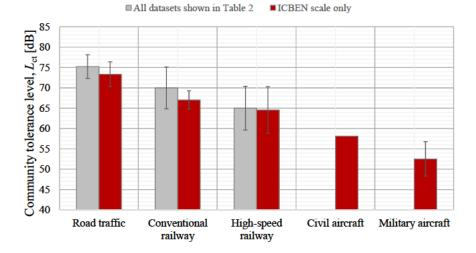


Figure 3: Comparison of mean  $L_{ct}$  values among noise sources, with error bars indicating standard deviations

#### Temporal trends in L<sub>ct</sub> values among road traffic and conventional railway datasets

Some previous studies [12, 13] have shown that the annoyance of residents at a given aircraft noise exposure level appeared to increase over the years, and Fidell et al. [2] similarly demonstrated a small decrease over time in  $L_{ct}$  for aircraft noise of 0.2 dB per year from about 1960 to 2005. It has been assumed that the increasing annoyance rate over the years was related to abrupt acoustic changes, (e.g., those resulting from an airport expansion), differences among study designs (e.g., survey method, questionnaire annoyance scale, and response rate), characteristics of respondents, cultural differences, and so on. Alternatively, the tolerance within communities for aircraft noise may have decrease over time. Janssen et al. [13] reported that the heterogeneity of the annoyance scale used in each study statistically accounted for their observed trend. Gjestland et al. [3] proposed that the trend is caused by abrupt changes in the aircraft noise situation, as many recent aircraft noise annoyance studies have been conducted in the context of a change in the noise situation. Many previous studies have shown that such abrupt changes affect the annoyance prevalence rate [14-16]. Gelderblom et al. [17] investigated the effect of such abrupt changes on the trend by adding new datasets conducted in recent years to the database assembled by Fidell et al. [2] and showed that tolerance for aircraft noise does not decrease over time, but changes in aircraft noise situations significantly affect this trend.

In the present analysis, temporal trends in  $L_{ct}$  for road traffic and conventional railway noises were examined because there are few aircraft noise datasets deposited in SASDA. However, the trend for road traffic noise shown in ISO 1996-1:2016 [1] is not clearly downwards. Because the response rates and the information about changes in noise situations were not necessarily available for all datasets in the SASDA, the trends were examined considering only differences in the annoyance scales, that is, whether the ICBEN 5-point scale was used or not. These results are shown in Figures 4 and 5. The values of  $L_{ct}$  decreased about 5 dB and 10 dB for road traffic noise and conventional railway noise, respectively. Additionally, the surveys conducted after the 2000s have used the ICBEN 5-point verbal scale, while those conducted before the 2000s used other evaluation scales. Furthermore, as is shown in Table 1, response rates also did seem to decrease in recent years. Accordingly, future work is needed to comprehensively investigate possible causes, such as changes in annoyance scales, response rates, and noise situations. Additional datasets, especially those produced in recent years, must be included in analyses in order to accomplish this goal.

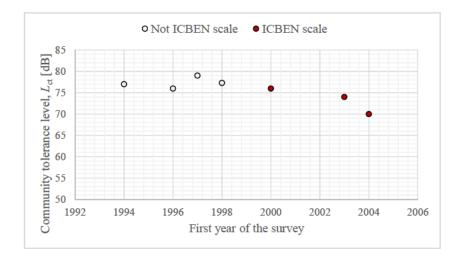


Figure 4: Temporal trends in L<sub>ct</sub> values for road traffic noise between 1994 and 2004

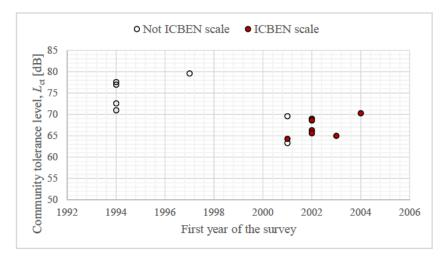


Figure 5: Temporal trends in Lct values for conventional railway noise between 1994 and 2004

## Comparison with previous studies

Figure 6 shows the distributions of  $L_{ct}$  from surveys conducted in Europe and North America that were considered in previous studies [2, 3] with  $L_{ct}$  values from Japanese and Vietnamese surveys added.

## Road traffic noise

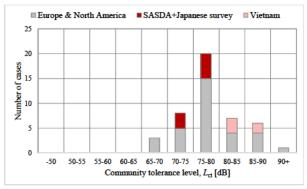
Schomer et al. [3] reported that the mean  $L_{ct}$  value for road traffic noise among 34 surveys was 78.3 dB. This mean value included results from the JPN005RT and JPN007RT datasets, which are also included in the SASDA. In order to compare the noise tolerance between Japan and other countries, the mean  $L_{ct}$  value was recalculated excluding the  $L_{ct}$  value from the two Japanese surveys, but the mean value was unchanged by this exclusion. As shown in Table 3, the mean  $L_{ct}$  value for road traffic noise within the Japanese datasets was 75.2 dB, which is about 3 dB lower than  $L_{ct}$  for other countries. Gjestland et al. [4] reported that the mean  $L_{ct}$  value for road traffic noise among five cities in Vietnam was 84.7 dB. The surveys conducted in the five cities each used the ICBEN 5-point scale. The mean  $L_{ct}$  value among Japanese surveys conducted using the ICBEN 5-point scale was 73.3 dB, which is about 10 dB lower than the mean  $L_{ct}$  in Vietnam.

## Conventional railway noise

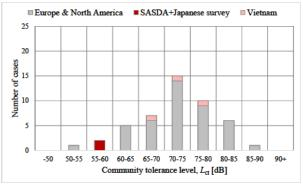
Schomer et al. [3] reported the mean  $L_{ct}$  for conventional railway noise among 16 datasets, and the mean  $L_{ct}$  among 6 datasets for which high levels of vibration and/or rattles were reported was 75.8 dB. Because the calculation of this mean value included results from the JPN002CR dataset, which is also included in the SASDA, the mean  $L_{ct}$  was recalculated excluding the  $L_{ct}$  value from the Japanese survey, which was 76.0 dB. As shown in Table 3, the mean  $L_{ct}$  value for conventional railway noise in Japanese datasets was 70.0 dB, which is 6 dB lower than mean  $L_{ct}$  values of other countries.

## Civil aircraft noise

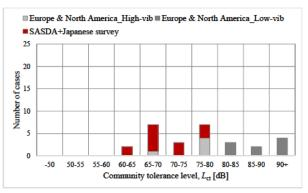
Fidell et al. [2] reported that the mean  $L_{ct}$  value for aircraft noise among 43 surveys was 73.3 dB, and Gjestland et al. [4] reported that the mean  $L_{ct}$  for aircraft noise among three cities in Vietnam was 72.2 dB. These mean  $L_{ct}$  values were almost identical. However, the mean  $L_{ct}$  value for civil aircraft noise among Japanese datasets was 58.2 dB (Table 3), which is about 15 dB lower than  $L_{ct}$  values of other countries. Notably, the Japanese results are derived from very few number of survey (i.e., N = 2), so analyses with additional surveys are needed.



#### Road traffic



Civil aircraft



## Conventional railway

**Figure 6:** Distributions of *L*<sub>ct</sub> values by surveys conducted in Europe and North America with Japanese and Vietnamese survey data added

# CONCLUSIONS

The  $L_{ct}$  values of the Japanese datasets revealed several notable trends. The mean  $L_{ct}$  value of road traffic was the highest, followed by those of conventional railway, high-speed railway, civil aircraft, and military aircraft, in descending order. The differences between the mean L<sub>ct</sub> value of road traffic and those of conventional railway, high-speed railway, civil aircraft, and military aircraft were about 5 dB, 10 dB, 17 dB, and 25 dB, respectively. The difference in mean  $L_{\rm ct}$  value between road traffic and conventional railway was about 5 dB, though ISO 1996-1:2016 Annex E [1] indicates that the difference in mean L<sub>ct</sub> between road traffic and high-vibration conventional railway was 2.5 dB. Because the data in the present study are derived only from respondents living in detached houses, the larger difference in the Japanese data may be explained by the vulnerability of detached houses near railroads to vibration caused by trains. ISO 1996-1:2016 Annex A [1] also indicates (based on limited data) large differences in the annoyance response rate between high-speed railway and conventional railway noises. The present results support a positive adjustment to conventional railway for high-speed railway noise. The differences between the mean L<sub>ct</sub> value of road traffic and that of civil aircraft noises and between the mean L<sub>ct</sub> value of road traffic and that of military aircraft noises were quite larger than the value of typical level adjustments for aircraft noise to road traffic noise, that is, 5–8 dB according to ISO 1996-1:2016 Annex A [1].

Temporal trends in  $L_{ct}$  values for road traffic and conventional railway noises were examined, revealing that the  $L_{ct}$  values for road traffic noise and conventional railway noise decreased

about 5 dB and 10 dB, respectively, from 1994 to 2004. However, the surveys conducted after the 2000s used the ICBEN 5-point verbal scale, while those conducted before the 2000s used other evaluation scales. This suggests that differences in wording and/or modifications of annoyance scales are possible explanations for this trend, but future research is needed to comprehensively investigate possible causes, such as changes in annoyance scales, response rates, and noise situations.

The  $L_{ct}$  values derived from the SASDA were compared with those from Europe, North American, and Vietnam. The mean  $L_{ct}$  value for road traffic noise from Japanese datasets was about 3 dB lower than  $L_{ct}$  values from the surveys conducted in Europe and North America, and about 10 dB lower than  $L_{ct}$  values from the surveys conducted in Vietnam. The mean  $L_{ct}$  for conventional railway noise from the Japanese datasets was 6 dB lower than  $L_{ct}$  values from the European and North American surveys for which high levels of vibration and/or rattles were reported. Although further investigations with additional data are required, the mean  $L_{ct}$  value for aircraft noise from Japanese datasets was about 15 dB lower than  $L_{ct}$  values from the European, North American, and Vietnamese surveys.

#### Acknowledgements

The data for these analyses were provided by the Socio-Acoustic Survey Data Archive (SASDA), Institute of Noise Control Engineering, Japan.

## REFERENCES

- [1] ISO 1996-1:2016. (2016). Acoustics-Description, measurement and assessment of environmental noise-Part 1: Basic quantities and assessment procedures.
- [2] Fidell, S., Mestre, V., Schomer, P., Berry, B., Gjestland, T., Vallet, M., & Reid, T. (2011). A first-principles model for estimating the prevalence of annoyance with aircraft noise exposure. *Journal of the Acoustical Society of America*, *130*(2), 791-806.
- [3] Schomer, P., Mestre, V., Fidell, S., Berry, B., Gjestland, T., Vallet, M., & Reid, T. (2012). Role of community tolerance level (CTL) in predicting the prevalence of the annoyance of road and rail noise. *Journal of the Acoustical Society of America*, *131*(4), 2772-2786.
- [4] Gjestland, T., Nguyen, T. L., & Yano, T., (2015). Community response to noise in Vietnam: Exposureresponse relationships based on the community tolerance level. *Journal of the Acoustical Society of America, 137*(5), 2596-2601.
- [5] Yokoshima, S., Yano, T., Kawai, K., Morinaga, M., & Ota, A. (2011). *Established of the Socio-Acoustic survey data archives at INCE/J.* Paper presented at the 10th ICBEN International Congress on Noise as a Public Health Problem, London.
- [6] Morihara, T., Yokoshima, S., & Shimoyama, K. (2014). *Community response to noise and vibration caused by Nagano Shinkansen railway, Japan.* Paper presented at the 11th ICBEN International Congress on Noise as a Public Health Problem, Nara.
- [7] Tetsuya, H., Yano, T., & Murakami, Y. (2017). Annoyance due to railway noise before and after the opening of the Kyushu Shinkansen Line. *Applied Acoustics*, *115*, 173-180.
- [8] Morinaga, M., Sakuma, T., Kawai, K., & Makino, K. (2016). *Aircraft noise annoyance around military airfields in Japan.* Paper presented at the INTER-NOISE 2016, Hamburg.
- [9] ISO/TS 15666. (2003). Acoustics-Assessment of noise annoyance by means of social and socio-acoustic surveys.
- [10] Taraldsen, G., Gelderblom, F. B., & Gjestland, T. T. (2016). How to measure community tolerance levels for noise. *Journal of the Acoustical Society of America*, *140*(1), 692-701.

- [11] European Communities. (2002). Position paper on dose-response relationships between transportation noise and annoyance.
- [12] Guski, R. (2004). How to forecast community annoyance in planning noisy facilities. *Noise Health, 6*, 59-64.
- [13] Janssen, S. A., Vos, H., van Kempen, E. E. M. M., Breugelmans, O. R. P., & Miedema, H. M. E. (2011). Trends in aircraft noise annoyance: the role of study and sample characteristics. *Journal of the Acoustical Society of America*, 129(4), 1953-1962.
- [14] Brink, M., Wirth, K. E., Schierz, C., Thomann, G., & Bauer, G. (2008). Annoyance responses to stable and changing aircraft noise exposure. *Journal of the Acoustical Society of America*, *124*(5), 2930-2941.
- [15] Brown, A. L., & van Kamp, I. (2009). Response to change in transport noise exposure: A review of evidence of a change effect. *Journal of the Acoustical Society of America*, *125*(5), 3018-3029.
- [16] Fidell, S., Silvati, L., & Haboly, E. (2002).Social survey of community response to a step change in aircraft noise exposure. *Journal of the Acoustical Society of America*, *111*(1), 200-209.
- [17] Gelderblom, F. B., Gjestland, T., Fidell, S., & Berry, B. (2017). On the stability of community tolerance for aircraft noise. *Acta Acustica*, *103*, 17-27.